හියලු ම හිමිකම් ඇවිරිණි / (மුழுப் பதிப்புரிமையுடையது / All Rights Reserved)

ලි ලංකා විභාග දෙපාර්තමේන්තුව ලී ලංකා **ලි ලරකා විභාග දෙපාර්තමේන්තුව**මට ශී ලංකා විභාග පැපාර්තමේන්තුව ලී ලංකා විභාග පෙපාර්තමේන්තුව ලී ලංකා විභාග පෙපාර්තමේන්තුව ලී ලංකා විභාග දෙපාර්තමේන්තුව ලී ලංකා විභාග දෙපාර්තමේන්තුව මී ලංකා විභාග පෙපාර්තමේන්තුව මී ලංකා විභාග විභාග වෙන්වීමේන්තුව මී ලංකා විභාග විභාග වෙන්වීමේන්තුව මී ලංකා විභාග වෙන්වීමේන්තුව මී ලංකා විභාග වෙන්වීමේන්තුව මී ලංකා විභාග විභාග වෙන්වීමේන්තුව මී ලංකා විභාග විභාග වෙන්වීමේන්තුව මී ලංකා විභාග වෙන්වීමේන්තුව මී ලංකා විභාග වෙන්වීමේන්තුව මී ලංකා විභාග විභාග වෙන්වීමේන්තුව මී ලංකා විභාග වෙන්වීමේන්තුව මී ලංකා විභාග විභාග වෙන්වීමේන්තුව මී ලංකා විභාග වෙන්වීමේන්තුව මේන්තුව මින්වීමේන්තුව මින්වීමේන්තුව මින්වීම්න්තුව මින්වීමේන්තුව මින්වීම්න්තුව මින්වීමේන්තුව මින්වීමේන්තුව මින්වීමේන්තුව මින්වීමේන්තුව මින්වීමේන්තුව මින්වීමේන්තුව මින්වීමේන්තුව මින්වීමේන්තුව මින්වීම්න්තුව මින්වීමේන්තුව මින්වීමේන්තුව මින්වීමේන්තුව මින්වීම්න්තුව මින්වීමේන්තුව මින්වීමේන්තුව මින්වීමේන්තුව මින්වීමේන්තුව මින්වීම්න්ත් මින්වීමේන්තුව මින්වීම්න්ත් මින්වීමේන්තුව මින්වීම්න්ත් මින්වීමේන්තුව මින්වීම්න්ත් මින්වීමේන්තුව මින්වීමේන්තුව මින්වීමේන්තුව මින්වීමේන්තුව මින්වීම්න්ත් මින්වීම්න්ත් මින්වීම්න් මින්වීම්න් මින්වීම්න්ත් මින්වීම්න්ත් මින්වීම්න් මින්වීම්න්ත් මින්වීම්න් මින්වීම්න

අධායන පොදු සහතික පනු (සාමානා පෙළ) විභාගය, 2018 දෙසැම්බර් கல்விப் பொதுத் தராதரப் பத்திர (சாதாரண தர)ப் பரீட்சை, 2018 டிசெம்பர் General Certificate of Education (Ord. Level) Examination, December 2018

නිර්මාණකරණය හා යාන්තුික තාක්ෂණවේදය I, II வடிவமைப்பும் இயந்திரத் தொழினுட்பவியலும் I, II Design and Mechanical Technology I, II

I, II 07.12.2018 / 0830 - 1140

පැය තුනයි மூன்று மணித்தியாலம் **Three hours** අමතර කියවීම් කාලය - මිනිත්තු 10 යි **ග**ෙනනිස வாசிப்பு நேரம் - 10 நிமிடங்கள் **Additional Reading Time** - **10 minutes**

Use **additional reading time** to go through the question paper, select the questions and decide on the questions that you give priority in answering.

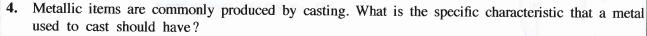
Design and Mechanical Technology I

Note:

- (i) Answer all questions.
- (ii) In each of the questions 1 to 40, pick one of the alternatives (1), (2), (3), (4) which you consider as correct or most appropriate.
- (iii) Mark a cross (X) on the number corresponding to your choice in the answer sheet provided.
- (iv) Further instructions are given on the back of the answer sheet. Follow them carefully.
- 1. The materials fed into the blast-furnace, in manufacturing Pig iron, are fired by
 - (1) burning kerosine oil.
- (2) hot air.

(3) burning diesel.

- (4) electrical coils.
- 2. The accessory called 'Vice clamps' is used to
 - (1) fix a soft work item on the vice.
 - (2) protect the jaws of the vice in fixing a hard work item.
 - (3) fix a work item on to the bench drilling machine.
 - (4) make use of a vice with worn out jaws of vice.
- 3. The figure shows an equipment used in metal work. What is this equipment?
 - (1) Groover
 - (2) Combined rivet set and snap
 - (3) Half round chisel
 - (4) Round bottom stake



- (1) Fusibility
- (2) Ductility
- (3) Malleability
- (4) Brittleness
- 5. To which of the following instruments do the devices jet nozzel, spray nozzel, jet and spray nozzel belong?
 - (1) Fuel injector pump

(2) Fuel injector

(3) Fire extinguisher

- (4) Ink spray gun
- 6. What are the personal protective equipment necessary for a technician who is going to repair a complicated electrical circuit in which, the electricity in the system is not disconnected even though the electricity supply to the circuit is disconnected?
 - (1) Rubber gloves, goggles, face shield
 - (2) Electricians' plier, face shield, rubber boots
 - (3) Rubber boots, tools with insulated handles, rubber gloves
 - (4) Fire extinguisher, rubber boots, electricians' plier

- 7. The Policies adopted by a certain factory to define 'Safety First' are as follows.
 - A Limiting the access of certain areas for outsiders
 - B Use of covers around the moving parts of machines
 - C Maintaining the main electrical switch under lock and key
 - D Maintaining the fire extinguisher up to date

Out of the A, B, C and D policies above the correct ones are?

(1) A, B and C only

- (2) A, B and D only
- (3) A, C and D only
- (4) B, C and D only
- The method of 'annealing' in hot treatment of a metal project is heating the metal project to red hot and
 - (1) dip in oil at once.

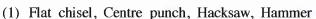
- (2) dip in water at once.
- (3) hang so as to expose to the wind. (4) close it under ash.
- What are the metals mixed in manufacturing the metal Bronze?
 - (1) Copper and Lead

(2) Tin and Zinc

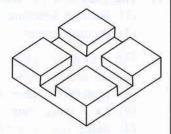
(3) Copper and Tin

- (4) Lead and Zinc
- 10. What are the materials included in an ordinary welding rod which is used for electric arc welding?
 - (1) Mild steel and flux

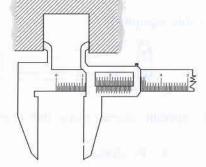
- (2) Non corrosive steel and flux
- (3) Wrought Iron and flux (4) Pig Iron and flux
- 11. What are the two gases used in gas welding method?
 - (1) Acetylene and Nitrogen
- (2) Oxygen and Hydrogen
- (3) Nitrogen and L.P. Gas
- (4) Acetylene and Oxygen
- 12. Cross shaped rectangular grooves have been engraved on a 10 mm thick metal piece as shown in the diagram. What is the set of tools necessary to perform this work?



- (2) Cape chisel (cross cut), Hacksaw, Scriber, Hammer
- (3) Diamond-point chisel, Flat chisel, Centre punch, Hammer
- (4) Half round chisel, Flat chisel, Centre punch, Hammer



13.



The figure shows taking a measurement using a measuring equipment. The measurement is

- (1) the thickness of a work piece.
- (2) the depth of a hole.
- (3) the diameter of a pipe.
- (4) an internal measurement.
- 14. Select the choice that includes the magnitudes of the angles which could be drawn by only using set squares in the geometrical instrument box.
 - (1) 30°, 45°, 105°, 120°

(2) 30°, 60°, 115°, 120°


(3) 30°, 45°, 110°, 135°

- (4) 30°, 60°, 125°, 160°
- 15. What is the geometrical shape shown on the cut plane, when a conical shaped solid object is cut along its axis (centre line)?
 - (1) Parabola
- (2) Circle
- (3) Triangle
- (4) Ellipse

OL	/2018/89-E-I, II
16.	'Centre Lines' are used in Geometrical and Mechanical Drawings to show (1) the boundaries of a figure. (2) the boundaries of circular shapes. (3) the cut surfaces. (4) the symmetrical divisions of a figure.
17.	Compass, Divider, Set squares and Ruler are the equipment included in a Geometrical Instrument Box. Out of these, the Divider is used to (1) draw circles. (2) mark centres of circles. (3) mark a length measurement on several times. (4) copy down the angles.
18.	The first activity, that should be done in construction of a 'common transverse tangent', to two circles of which diameters are equal and centres A and B, is (1) measuring the distance between the centres of the circles. (2) bisecting the distance between A and B. (3) drawing two diameters of two circles. (4) connecting the centres of two circles.
19.	What is the appropriate method of drawing an ellipse, to mark an elliptical flower bed in the compound just in front of a residence? (1) Mechanical method (2) Trammel method (3) Concentric circle method (4) Arc intersecting method
20.	What is the accessory shown in the figure? (1) Rack and Pinion (2) Worm and worm wheel (3) Bevel gear wheel (4) Helical teeth bevel gear
21.	British system and the Metric system are the two measurement systems used frequently. What is the measurement in Metric system equivalent to 1 inch in British system? (1) 24.4 millimeters (2) 25.4 millimeters (3) 26.4 millimeters (4) 28.4 millimeters
22.	In Galvanizing, what is the metal used for coating? (1) Aluminum (2) Zinc (3) Lead (4) Tin
23.	A common feature shown in basic non-ferrous metals is (1) lightness. (2) non-corrosiveness. (3) plasticity. (4) low melting point.
4.	What is the equipment shown in figure, which could be used in many technological fields? (1) Try square
	(2) Bevel gauge(3) Vernier caliper(4) Jenny caliper
5. '	There are many types of fire. Out of them, what is the class, which
j	includes "Metal fire"? (1) A (2) B (3) C (4) D

26.	What is the thickness of Wire Gauge?			=-1		there is all	rd		
	(1) 0.35	(2) 3.25	(3)	8.23	(4) 10				
27.	ignition system of vehical (1) Vernier caliper	icles?	(2)	Inside caliper	mar to aske		or		
	(3) Micrometer		(4)	Gap-gauge (Fee	eier gauge)				
28.	 It is observed that more carbon stacks frequently at the end of spark plug electrodes of a four stroke motor cycle engine. Which of the following could be the reason for this? (1) Burning lubricant oil due to depreciation of the engine (2) Block of the air filter (3) Spark plug adjusted incorrectly (4) Ignition system with defects 								
29.	 4 AH has been indicated on a battery of a Motor cycle. What does it mean? (1) It requires a current of 4A in recharging. (2) 4 ml of distilled water is to be used. (3) Maximum voltage is 4V. (4) Possibility to obtain a current of 4A in an hour. 								
	-					or formation			
30.	Different methods are uprocedures in order to which requires minimum (1) Chain and sprocke (3) Gear wheel drive states.	o obtain better perfo m maintenance proce t drive system	rmar dure (2)	ice. What is the	method of pooring? drive system	THE RESERVE OF THE PARTY OF THE			
31.	To join metals each of process used to join tw (1) Tig welding (3) Mig welding		of S (2)		market of the	opropriate weldin	ıg		
32.	The hammer commonly (1) cross peine hammer (3) ball peine hammer	er.	(2)	a metal work fa claw hammer. straight peine h	ammer.				
33.	A situation where a roo (1) drawing water from (2) the motion of a po (3) the brake system of (4) motion of the jaws	n a well by using a endulum in a clock. of the motor cycle.		ck.					
34.	The respective motions of crank shaft, piston and suction valve when an engine is on, are (1) rotary motion, reciprocating motion, reciprocating motion. (2) rotary motion, oscillating motion, reciprocating motion. (3) rotary motion, reciprocating motion, oscillating motion. (4) rotary motion, linear motion, reciprocating motion.								
35.	In the thermo syphon	circulation system,	coole	ed water in the	engine is conv	veyed through th	ne		
	radiator (1) by water pump. (3) by conduction.			by convection f by vacuum.	1000	manufacture of			

36. What is the tool shown in the figure?



(1) Straight bouth

(2) Hatchet bouth

(3) Blacksmith's tongs

(4) Flux brush

37. Which of the following is the flux used in brass welding?

(1) Zinc chloride

(2) Magnesium Oxide

(3) Borax

(4) Potassium Peroxide

38. What is the most suitable power transmission for heavy vehicle brake systems?

(1) Vacuum system

- (2) Hydro-pressure system
- (3) High pressure air system
- (4) Mechanical system

39. What is expected by increasing the pressure in a water cooling system?

- (1) Increasing the boiling point of water.
- (2) Water circulation in good manner.
- (3) Quick water cooling.
- (4) Decreasing the freezing point of water.

40. What is the maximum NVQ level of the certificates which could be obtained from a College of Technology?

- (1) 6 and 7
- (2) 5 and 6
- (3) 4 and 5
- (4) 3 and 4

* *

සියලු ම හිමිකම් ඇව්රිණි / (மුழுப் பதிப்புநிமையுடையது /All Rights Reserved]

இ டுகை විභාග දෙපාර්තමේන්තුව දී டூகை විහ**ලි ஆக்கு විභාග දෙපාර්තමේන්තුව**්තුව ශී இலங்கைப் பரீட்சைத் திணைக்களம்இலங்கைப் பூட்கூத் திணைக்களி இலங்கைப் பரட்சைத் திணைக்களும் இ Department of Examinations, Sri Lanka De**இலங்கைப் உயரிம்சைத் S நிணைக்களம்**ய of E இ டூகை විභාග දෙපාර්තමේන්තුව දී டூகை විභාග දෙපාර්තමේන්තුව දී ලැසේ විභාග දෙපාර්තමේන්තුව දී இலங்கைப் பரீட்சைத் திணைக்களம்இலங்கைப் Department of Examinations, Sri Lanka

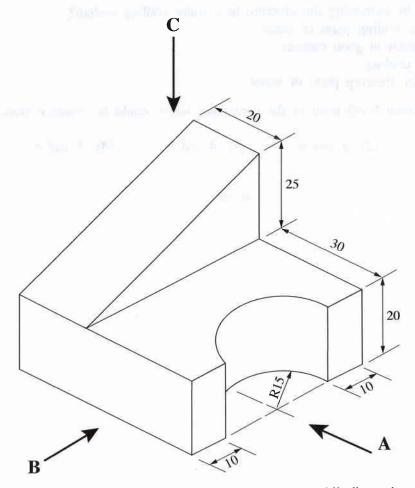
අධායන පොදු සහතික පතු (සාමානා පෙළ) විභාගය, 2018 දෙසැම්බර් கல்விப் பொதுத் தராதரப் பத்திர (சாதாரண தர)ப் பரீட்சை, 2018 டிசெம்பர General Certificate of Education (Ord. Level) Examination, December 2018

> නිර්මාණකරණය හා යාන්තුක තාක්ෂණවේදය I, II வடிவமைப்பும் இயந்திரத் தொழினுட்பவியலும் I, II Design and Mechanical Technology I, II

Design and Mechanical Technology II

* Answer five questions only selecting the first question and four others.

1. (i) An isometric view of an object is shown below.



(All dimensions are in millimetres.)

As per the above isometric figure, draw the views given below in Third Angle method following the principles of Orthographic projection.

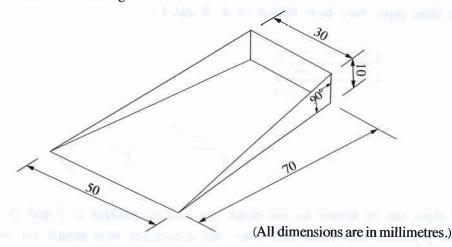
Front elevation, from arrow A

Side elevation, from arrow B

Plan, from arrow C

Scale 1:1 should be used.

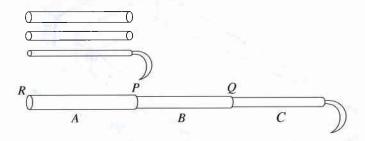
(ii) The plate portion of a Dust pan, bent out of thin sheets, which should be completed by fixing a handle is shown in the figure.



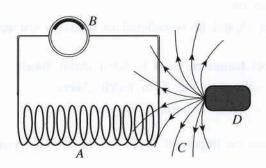
Construct the development, which should be drawn on the thin sheet to bend this portion. (It is not necessary to draw additional parts to indicate joints.)

- 2. Different types of tools and equipment are to be used in Metal technological process. By this the activity can be completed accurately and efficiently.
 - (i) Name four types of tools and equipment used for measuring and marking.
 - (ii) Name four types of chisels.
 - (iii) Draw a diagram of one of the chisels.
 - (iv) State four advantages of using a shadow board when storing tools.
- 3. The metal sheets are necessary for a technician, to manufacture body of vehicles, buckets, basins, wheel barrows, mortar pans etc.
 - (i) State **three** points that should be considered in selecting the required metal sheets according to the job.
 - (ii) State two types of soft hammers, used to form metal sheets.
 - (iii) State three types of stakes used to form metal sheets.
 - (iv) Draw a diagram of the stake mentioned by you.
- 4. The lubrication system takes an important place out of all the systems of a motor vehicle.
 - (i) State two lubricants.
 - (ii) State two functions performed by lubricant oil.
 - (iii) Each type of oil is numbered when manufacturing lubricant oil. State the differences in SAE 40 and SAE 90 which are used in large scale.
 - (iv) State three lubricating systems used for Engines.
- 5. A part of heat, generated by fuel combustion of an internal combustive engine, converts into energy, and the balance of heat increases the temperature of the engine. To control this a cooling system is necessary.
 - (i) State the main systems of cooling engines.
 - (ii) State two advantages and disadvantages, each of the cooling systems you mentioned.
 - (iii) Describe briefly the performance of the temperature controlling valve.
 - (iv) Draw a diagram of a radiator cap and state its process briefly.

6. The following figure shows the sketch of a drawing of construction presented by a student to make a hook of which length can be adjustable constructed according to the telescopic method. Here, the three pipes have been named as A, B and C.



- * The pipes can be moved up and down and hold its position at P and Q.
- * When pipes are drawn into each other and constricted, they should not move out from the place R.
- * It should be adjusted and locked at P and Q to the required distances.
- (i) Explain by a diagram, how you would propose to construct this, according to the specifications given above.
- (ii) Draw a diagram of the structure made as not to move from place R after inserting the pipes.
- (iii) Explain how this equipment is constructed.
- (iv) Prepare a list of tools and equipment used by you to construct this equipment.
- 7. The following figure shows a structure that is used to explain the function of a Magneto ignition system.



- (i) Name the parts A, B, C and D mentioned here.
- (ii) 'External Electrical source is not necessary for Magneto ignition system.' Explain this statement by giving reasons.
- (iii) Explain the special feature of the electrical wire which travels electricity from ignition coil to the spark plug.
- (iv) Explain the importance of correct adjustments of 'air gap' between the spark plugs.