

## PROVINCIAL DEPARTMENT OF EDUCATION - NORTH WESTERN PROVINCE SECOND TERM TEST 2019

# INFORMATION AND COMMUNICATION TECHNOLOGY

Name / Index No. :

Grade 06

#### • Answer all questions.

(01) Select the correct answer from the brackets.

(Hardware, Ubuntu, consistency, washing machine, software, video)

- 1. ..... is a characteristics of a computer.
- 2. The example for the embedded computer device is .....
- 3. Things that cannot be touched such as programs with data and instructions are called
- 4. ..... is an example of the operating system.
- 5. The files which used only voices are known as Audio and files which are used only voices and pictures are known as .....

D. Pen Drive

E. Monitor


(4 x 5 = 20 marks)

(02) Select the correct answer and write down it against the box.

- A. Compact Disk -CD
- B. Printer
- C. Key Board

Device	Name

1½ hours



- (03) Write the short answers.
  - 1. Shown below the basic functions of a computer. Complete the brackets.



- 2. Activities in all the sectors have become easy by the use of computer. Write down two examples for such sectors.
  - (1) ..... (2) .....
- 3. Write down two rules which should be followed for the safety of the computer devices.
  - (1) .....
  - (2) .....

4. Write down two input devices of the computer.

- 5. Software which is designed to fulfil the user requirements is called application software. Write down two different tasks a user can do by using these software.
  - (1) .....
  - (2) .....

(04) The column A shows the keys of the keyboard and column B shows their task. Match column A with B.

Α	В
Caps Lock	It is used to insert space between words
Enter	This key is used to take the cursor one line below
Space Bar	These Keys are used to move the cursor up and down and from right or left
Backspace	Change the capital letters in to simple letters and simple letters in to capital letters
Arrow Keys	To delete letters, numbers and symbols


(4 x 5 = 20 marks)

 $<sup>(4 \</sup>text{ x } 5 = 20 \text{ marks})$ 

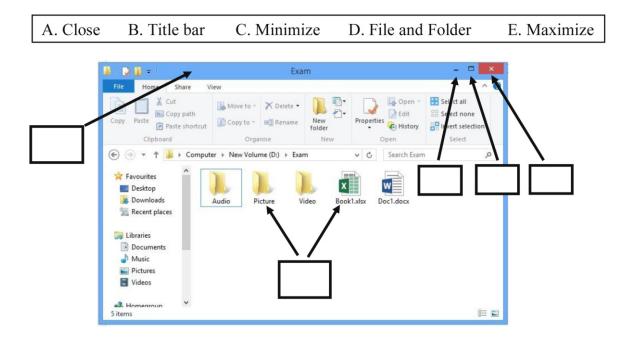
### (05) (A) Given below are the steps which used to switch ON the computer, Rearrange.

- (a) The system unit should be switched on.
- (b) Supply electricity to the computer by turning on the switch connected to the computer
- (c) If the computer is connected to an uninterrupted power supply (UPS) turn it on.
- (d) The Monitor should be turned on.

#### Switch ON the computer



(B) Look at the following window and write the correct label (letter) in the relevant box.



(2 x 5 = 10 marks)

#### PROVINCIAL DEPARTMENT OF EDUCATION NORTH WESTERN PROVINCE

Second Term Test - 2019

Grad	le 06				<b>INFORMATION</b>	AND CON	1MUN	NICA	TIOI	N TEO	CHN	OLO	GY
					Marking Schem	e							
(01)	1.	Consistency	T	2.	washing machine	3. S	0	f	t	W	а	r	e
	4.	Ubuntu 20)		5.	Video						(4	x 5	=
(02)	1.	C - Key Bo	ard	2.	B - Printer	3. E	- Mor	itor					
	4.	A - CD 20)		5.	D - Pen Drive						(4	x 5	=
(03)	1.	Input $\rightarrow$ pro	$ocess \rightarrow out$	put									
	2.	Bank, scho	ol, Hospital,	, agr	iculture, Factories								
	3.	Do not supp	oly power to	dev	ices without instructio	ns.							
		The laborate	ory and all t	he e	quipment should be ke	pt clean a	nd dus	t free					
		(Give the m	arks for rele	evan	t answers)								
	4.	Mouse, key	board, web	came	era, microphone, barco	orde reader							
	Α		7		В								
	Ca	ps Lock			It is used to inser	t space be	tween	wore	ds			5 =	20)
(04)			$\left \right\rangle$										
			$+$ $\setminus$									_	
	En	ter		/	This key is used	to take the	e curso	or on	e line	below	N		
	Spa	ace Bar			These Keys are u down and from u			curs	or up	and			
	Ba	ckspace		/	Change the capit simple letters in			mple	lette	rs and	1		
	Ar	row Keys			To delete letters,	numbers	and sy	mbo	ls			_	

