


Self-Learning pack






Start Your Learning Journey with e-thaksalawa

Grade 6



33-Describing pictures

Study the picture and answer the questions.



- (1) How many children are there in the picture?
- (2) Where are they?
- (3) Who is playing with a ball?
- (4) What is Chanuth playing with?
- (5) Who is playing on the swing?
- (6) Where is the dog?
- (7) What is the dog doing?
- (8) How many birds are there?

English

Grade 6



Study the picture and read the description of it.



This is a picture of a living room.

There are four people in the picture.

There is a plant in the corner.

There are two pictures on the walls.

Mother and father are sitting on sofas.

The girl is lying on a mat and reading a book.

The dog is looking at her.

The cat is sleeping on the back of the sofa.

The boy is reading a book and he is lying on the sofa

English

Grade 6



Different sentence patterns are used to describe the pictures as shown below.

We use the following sentence patterns to describe pictures

This is a picture of a (about the picture)

We use There is /There are to describe the things and people we can see in the picture.

There is a + one person/thing

There are + two or more people/thing.

We use am/is/are + - ing form to describe what is happening in the picture

He / She/ It + is + (verb) ing.

They + are + (verb) ing

English

Grade 6



Study the picture and complete the description with the words given in the box.




girl,
picture
ducks
man
boy
farm
buckets
milk

This picture shows an animal farm. There is a, a boy and two girls in the	. They
are working in the One girl is giving anto the horse. One girl is pu	mping
The pig iswater from the tank. The boy is feeding	
The dog is at the rooster. The cats are on the hay stacks.	There
are manyin this picture.	

Grade 6



Write 10 sentences about the following picture.



- 1 teacher
- 3 student
- 4 desk
- 5 chair
- 6 table
- 7 computer
- 8 overhead projector
- 9 screen
- 10 chalkboard/board
- 11 clock
- 12 map
- 13 bulletin board
- 14 Public

Addressing system

- 15 whiteboard/board
- 16 globe
- 17 bookcase/bookshelf
- 18 teacher's desk
- 19 wastebasket