



Grade 8



Lesson-01 Reading is Easy

Activity 1.1

Study the pictures. Choose the correct word for the blank.

1. The boy is (reading, writing, cleaning) a letter.




2. The girl is (sleeping / eating/ studying) at the moment.



The lady is.....(playing / driving / sleeping) a car



- The meaning of a word or a text can be guessed with the help of its surrounding words or pictures.
- යම් වචනයක හෝ වගන්තියක තේරුම අනුමාන කිරීමට හා පැහැදිලි කර ගැනීමට ඒ අවට ඇති වචන හා පින්තුර උදව් කරගත හැක



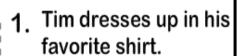


Activity 1.3

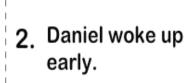
Match the pictures with the correct actions. Write the correct number under the picture.















3. Bill plays with his pet.





4. Martha loves to cook noodles.



- 5. They like playing soccer.
- 6. Kevin shoots a basket.

North Central Province



Activity 1.4 Study the pictures and complete the story.









Use the words

(happily / kicking / inside the living room / did not notice/ vase / inside / ball / broke / hit / on the floor / rolled /shocked / sad)

Start like this.

This is Green Bear. Green Bear loves to play football. He played inside						



Activity 1.6

Solve the riddles using the details of it. Select the correct answer and write in the space given below.

Capot	Silence	Key board	Popcorn	The letter "F"	A Coin	
Teapot		Dictionary	The Clock	Light	A secret	
10.I make a loud sound when I'm changing, but when I change; I get bigger but weigh less. What am I?						
9.1	9. I have lot of keys but no locks, I have space but no room and anyone can enter but can't go inside. What am I?					
8.1	8. It's the only place in the world where today comes before yesterday. Where is it?					
7.]		t, I don't share			e it.	
6. \	6. What begins with "T" and ends with "T" and has "T" in it?					
5.1	t can fill a	a room but it ta	akes up no sp	pace. What is it	?	
4.]	I have a hε	ead and a tail b	out no body.	Who am I?	•••••••	
3.	What goes	s away as soon	as you talk a	about it?		
2.	What is the	e capital of "F	rance"?	•••••	••••••	
1.	1. What has hands but can't clap?					


Content: North Central Province

Grade 8



Activity 1.7

Look at the picture given and make a story by using your own pictures. You can draw /paste colourful pictures to create your picture story. දී ඇති පින්තූරය බලා ඔබගේ පින්තූර එකතු කර පින්තූර කථාවක් නිර්මාණය කරන්න. පින්තූර අතින් ඇඳ හෝ අලවා ඔබේ පින්තූර කථාව නිර්මාණය කළ හැක.







Content: North Central Province